Tube luminaire RL70LE- 24 N

113279000-00641386





ENGINEER OF LIGHT.

LED Energy efficiency category A+ without 22-26 V; DC approx. 12.5 W approx. 950 lm approx. 79 lm/W direct neutral white, approx. 5000 K > 80 diffuser foil IP 67 Ш switchable external borosilicate glass, approx. 1.4 kg built-in plug US~ConnectionStandard pipe clamp (accessory) A=370 mm D= 316 mm

70 mm

light forming

A with screwed cable gland

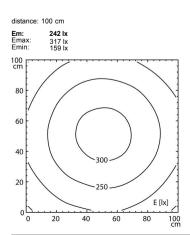
CE





ST16/2 BS

illuminance



luminous intensity

fitted with

work equipment

connected load power consumption

luminous flux

light colour

glare-free

technology

weight (net) mains supply

fastening dimension

light output

side part

outside diameter

special features

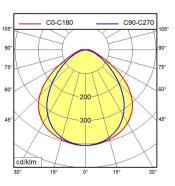
luminaire body

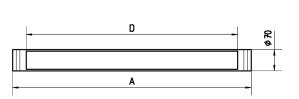
usage

luminous efficacy light distribution

color rendering index (CRI)

system of protection class of protection





Errors and technical changes excepted. Images can vary from original. Photometric and electrical data may vary due to component tolerances.